

# Fort Ord Reuse: Economic Recovery Status

Monterey Peninsula Chamber of Commerce Government Affairs Committee March 27, 2017

Michael A. Houlemard Jr.

**Executive Officer** 

Josh Metz

Economic Development Manager

## Overview





- History
- Goals
- Strategies
- Progress
- Transportation

### 1994 FORA Act






- Property transfer
- Minimize economic disruption
- Reuse & redevelopment to enhance economic & quality of life
- Maintain & protect unique environmental resources

## 1997 BRP ED Goals




#### Economic Development, Environment & Education



- Job Replacement
- Balanced Growth
- Rapid Redevelopment
- Positive Fiscal Impact
- Managed Water Supply
- Managed Residential Development

### 2012 Reassessment





Job creation through
economic recovery from
Fort Ord closure yet-to-be
completed

### **Board Action**





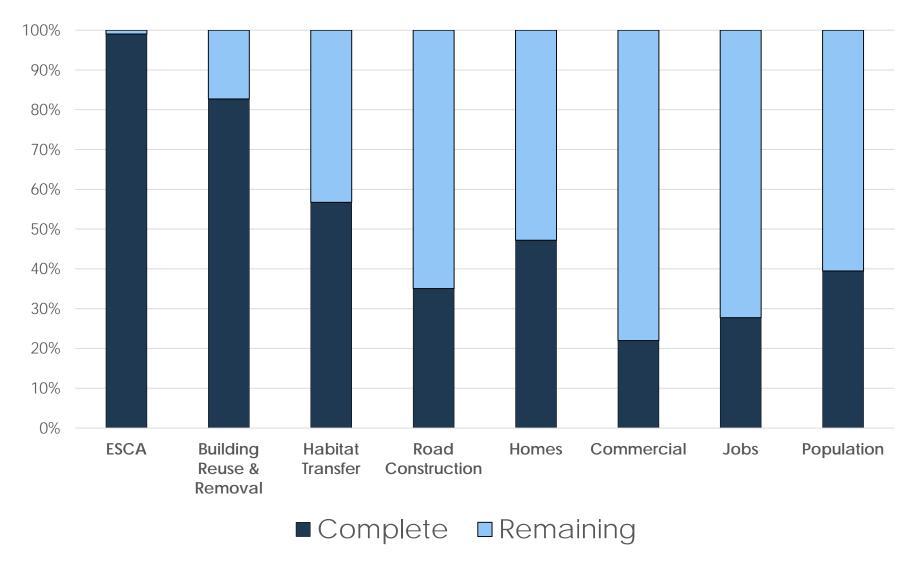




- Reviewed & deliberated strategies - Beginning Jan 2015
- Adopted multi-component program
- Support regional partnerships
- Add Economic Development program – June 2015

# Reuse Progress





Last Updated: 3/28/2017 http://www.fora.org/econdev.html

# Reuse Progress



Program	Progress	Remaining	Target	Source
ESCA*	\$ 97,777,917	\$ 950,692	\$ 98,728,609	ESCA Status Report
Building Reuse & Removal (Unit Count)	3614	756	4370	FORA Building Removal Status Report
Habitat Transferred (Acres)	10,013	7,639	17,652	Draft HCP
Road Construction**	\$ 66,477,376	\$ 123,089,309	·	
Homes (New + Reused Units)	5,191	5,809	11,000	<u>FORA Annual</u> <u>Report</u>
Commercial (Square Feet)	660,000	2,340,000	3,000,000	FORA Annual Report
Jobs (Full Time Equivalent)	4,200	13,800	18,000	FORA Annual Report
Population**	14,600	22,400	37,000	FORA Annual Report

<sup>\*</sup>Additional ESCA funding provided by AIG Cost-Cap Coverage.

<sup>\*\*</sup>Calculated annually following BRP protocol (Table 3.11-3, pg. 198).

## **Economic Development**





# Strategies



- Build on regional strengths
- Engage stakeholders/ Support Jurisdictions
- Develop & maintain information resources
- Pursue new business opportunities
- Engage with regional partners
- Measure & report progress









## 2017 Jobs Survey



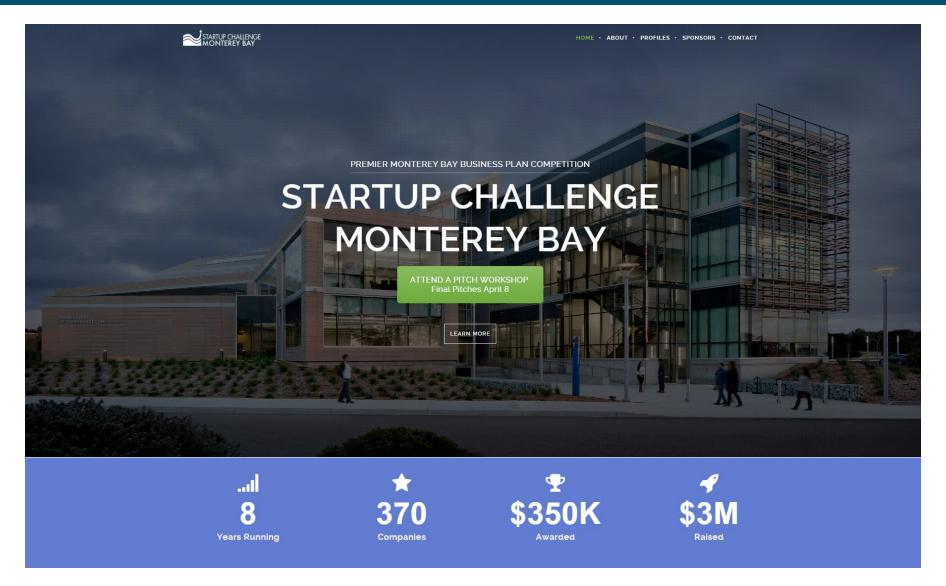


Year	Total Employers Surveyed	
2015	72	
2017	117	
Change	45	

Туре	2015	2017	Change
FTE	3541	3576	1%
PT	722	1413	49%
Total	4263	4989	15%

## **Startup Challenge**

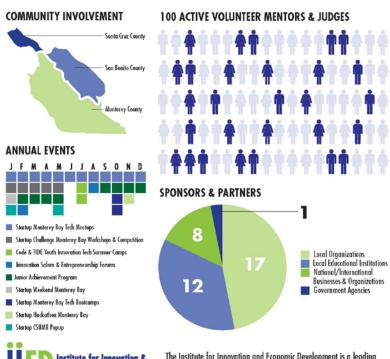




## Startup Challenge



#### iiED's REGIONAL INVESTMENT



Institute for Innovation & Economic Development
CSU Monterey Bay | College of Business cumb.edu/iied



The Institute for Innovation and Economic Development is a leading center for entrepreneurship training, economic research, and regional economic development on the Central Coast.

The iiED mission is to create and support a vibrant entrepreneurial community with successful, growing businesses and social ventures in the Tri-county region.

iiED collaborates with regional public and private institutions to develop and deliver programs and events to support entrepreneurs and startup companies.

#### iiED's REGIONAL IMPACT

2,000 ASPIRING ENTREPRENEURS

**370 PARTICIPATING COMPANIES** 











## Startup Challenge





- Registration closed March 13, 2017
- 90 applicants (9% increase - 2016)

#### Next Steps:

- Pitch Workshops
- Qualifying Round Pitches (April 8)
- Final Pitches (May 12)
- Venture Showcase (May 12)
- TheStartupChallenge.org

## Sustainable Hospitality



Thursday, February 23, 2017



The Intercontinental The Clement Monterey, CA



## Sustainable Hospitality





- February 23, 2017
- Intercontinental Hotel The Clement
- 130 attendees

# "There's no better marketing program than nature"

- Ted Balestreri

#### • Featured:

- Visiting Costa Rican delegation
- Virtual presentations from Costa Rican President
- Monterey County hospitality industry leaders & elected officials



## Main Gate





**Aerial View South** 

SEASIDE MAINGATE MIXED-USE PROPOSAL 12/2/16

Petrovich Development Company

### **UCMBEST**





## **UCMBEST Progress**





- City of Marina
   processing subdivision
   map and specific plan
- UCSC moving West Campus to auction

### • Next Steps:

- FORA-County-UCSC
   Working Group
- Site marketing
- Potential alternative futures x parcel

## Opportunities & Challenges



### **Opportunities**

- Continue
  - Coordination,
     Activation, Responses
  - Strategic Investments: i.e. MBEP, CSUMB
- Positively affect perceptions through quality messaging
- Focus on achievable projects to build momentum + trust

### Challenges

- Uncertain FORA future
- Remaining blight curb appeal
- Perceived negative business climate
- Unfinished HCP
- Development economics

## Transportation/CIP







- Background
- Transportation Network
- Capital Improvements Plan (CIP)
- Implementation

## Background



### 1997 Fort Ord Transportation Study

 Based on May 1996 Draft Base Reuse Plan/subset of TAMC Regional Projects

### 2005 FORA Fee Reallocation Study

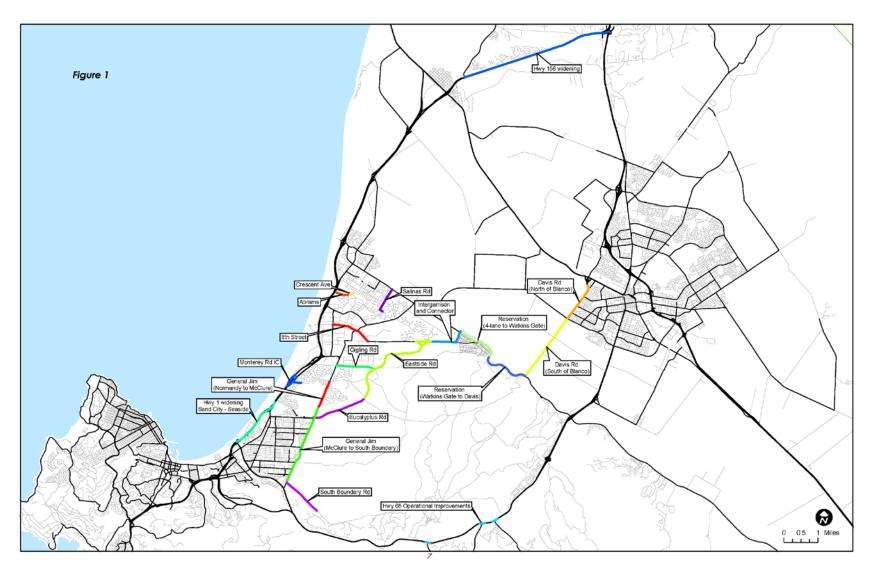
- Reviewed FORA transportation obligations
- Provided for completing on-base roads
- Funds off-base improvements share

### 2017 FORA Fee Reallocation Study

Expected completion in May 2017

# **Transportation Network**





### **Board Priorities**



- Eastside Parkway (\$18.2 M)
  - Eastside Parkway environmental review beginning mid-2017
- South Boundary Road (\$3.3 M)
  - Environmental review completed 2010

## **Questions?**





#### **Josh Metz**

Economic Development Manager

josh@fora.org

@OrdForward

(831) 883-3672