

Fort Ord Reuse: Economic Recovery Status

March 9, 2018

Josh Metz

Economic Development Manager josh@fora.org
OrdForward.org

Overview





- Program
- Reuse Progress
- Local Capacity
- Regional Support
- Partnerships
- UASIPP
- Upcoming Events

Economic Development





Program



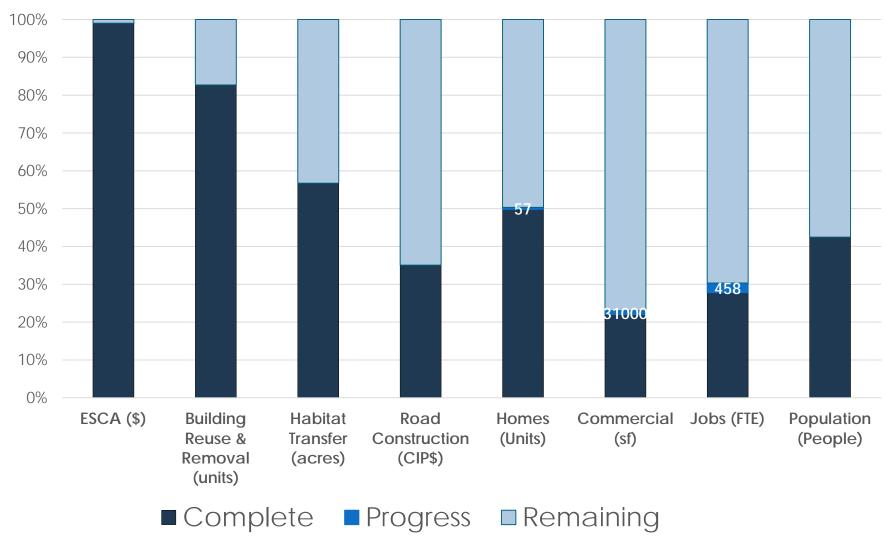
- Build on regional strengths
- Engage regional partners
 & stakeholders
- Develop & maintain information resources
- Pursue new business opportunities
- Measure & report progress





Reuse Progress





Last Updated: 3/12/2018 www.OrdForward.org

Reuse Progress



Program	Progress		Remaining		Target		Source
ESCA*	\$	97,777,917	\$	950,692	\$	98,728,609	ESCA Status Report
Building Reuse & Removal (Unit Count)		3614		756		4370	FORA Building Removal Status Report
Habitat Transferred (Acres)		10,013		7,639		17,652	Draft HCP
Road Construction**	\$	66,477,376	\$ 123	3,089,309	\$	189,566,685	
Homes (New + Reused Units)		5,536		5,464			FORA Real-time Data
Commercial (Square Feet)		691,000	2	2,309,000		3,000,000	FORA Annual Report
Jobs (Full Time Equivalent)		5,458		12,542		18,000	FORA Annual Report
Population**		15,717		21,283		37,000	FORA Annual Report

^{*}Additional ESCA funding provided by AIG Cost-Cap Coverage.

Last Updated: 3/12/2018 www.OrdForward.org

^{**}Calculated annually following BRP protocol (Table 3.11-3, pg. 198).

Housing Starts



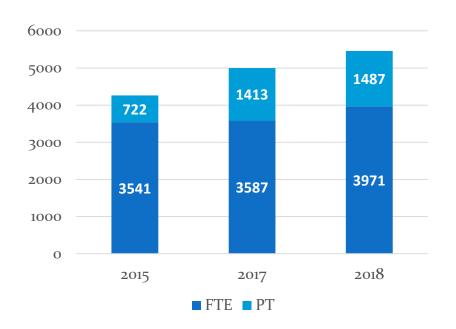


Year	Active Projects
FY 14/15	2
FY 15/16	2
FY 16/17	3
FY 17/18	4

New Housing	Pre FY 14/15	FY 14/15	FY 15/16	FY 16/17	FY 17/18 Actual YTD* (Annual Projected)	Total Actual YTD (Annual Projected)
New Residential	281	89	256	283	171 (234)	1080 (1143)
Replacement	1565	0	0	34	(24)	1599 (1623)
Totals	1846	89	256	317	171 (258)	2679 (2766)
Total CFD Revenues	\$27,004,803	\$1,982,669	\$5,202,626	\$7,329,706	\$4,076,127 (\$6,149,946)	\$45,595,931 (\$47,669,750)

Jobs Survey





Year	Total Employers Surveyed
2015	72
2017	117
2018	133

Туре	2015	2017	2018*	Change
FTE	3541	3587	3971	11%
PT	722	1413	1487	5%
Total**	4263	5000	5458	9%

^{*}Preliminary Results as of 3/2/18

^{**}Excludes Construction Jobs = Approximately 3000 in FY 17/18 (Dunes, East Garrison, Sea Haven, CSUMB)

Local Capacity

























Regional Support





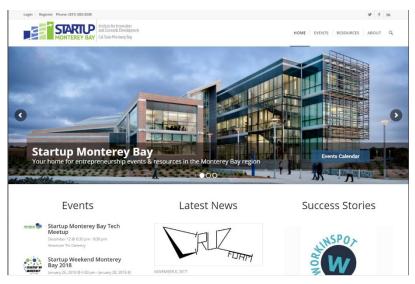






StartupMontereyBay.org















Sustainable Tourism









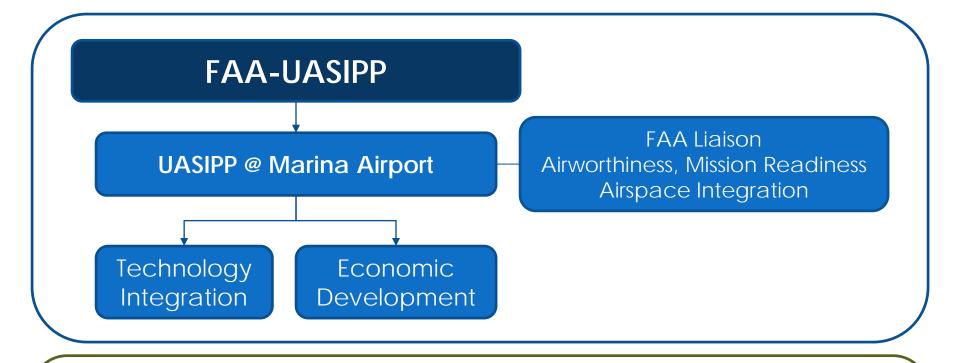
"There's no better marketing program than nature"

- Ted Balestreri

- Monterey Bay Ecotourism Region
 - Align assets
 - Destination Marketing
 - CSUMB, MCCVB, FORA,
 & others

Unmanned Aerial Systems Integration Pilot Program (UASIPP)



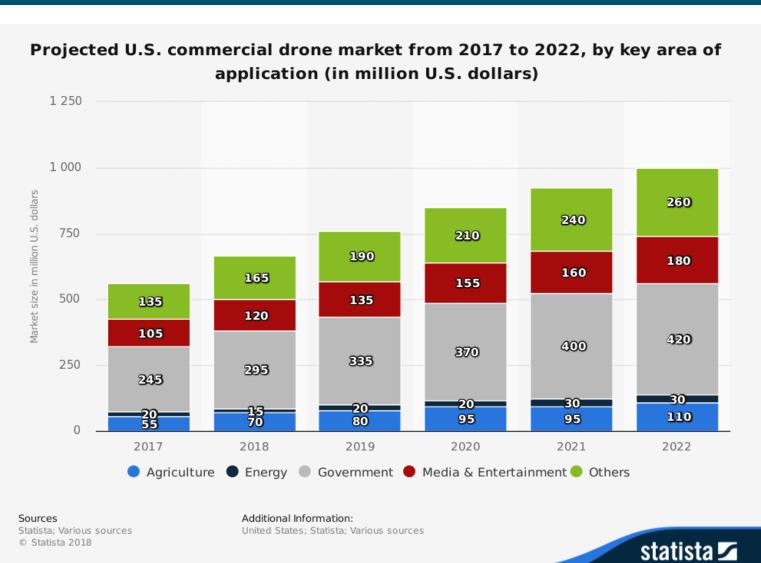


Team Members **Private Sector**: Homeland Security, Public Safety, Human Transport, Heavy Lifting, Infrastructure, Agriculture, Marine Research

Public Sector: Local Municipalities, Universities, Base Reuse Authority

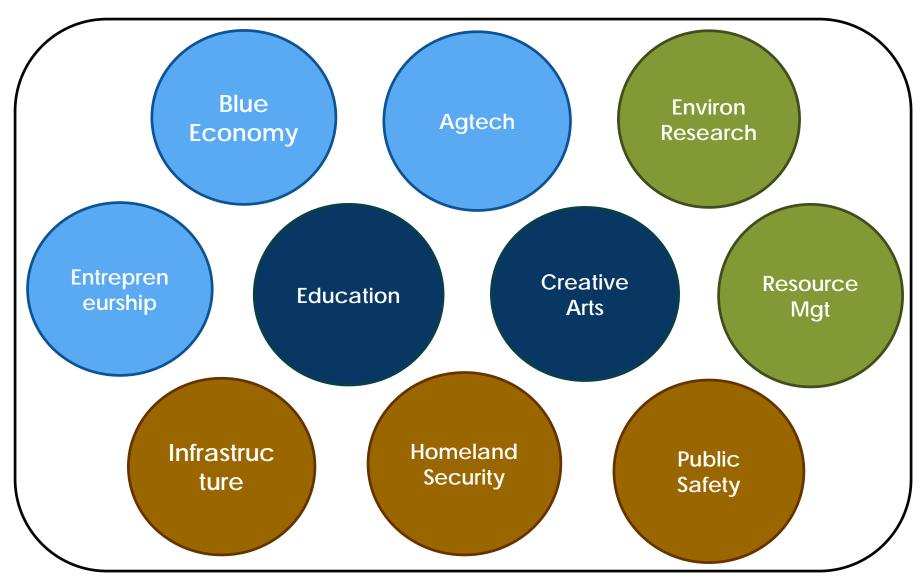
UAS Market





UAS Regional Fit





www.OrdForward.org

Team Members











































Advocates






University of California
Agriculture and Natural Resources















Pacific Gas and Electric Company®

Upcoming Events









- Mar 14-16: 38th Annual
 CALED Training Conference
- March 27: 5th Annual Salinas
 Valley Agtech Summit
- March-May: 9th Annual
 Startup Challenge Monterey
 Bay



Questions?





Josh Metz

Economic Development Manager

josh@fora.org

OrdForward.org

@OrdForward

(831) 883-3672